

#### **Presidential Theme for 2019**



# Reshaping our Future Together

"We cannot change the past, but we can reshape the future. Young people have the opportunity to create a happier, better future. – <u>Dalai Lama</u>"

# **Reshaping our Future Together**

All South Africans mobilizing, participating and actively reshaping our:

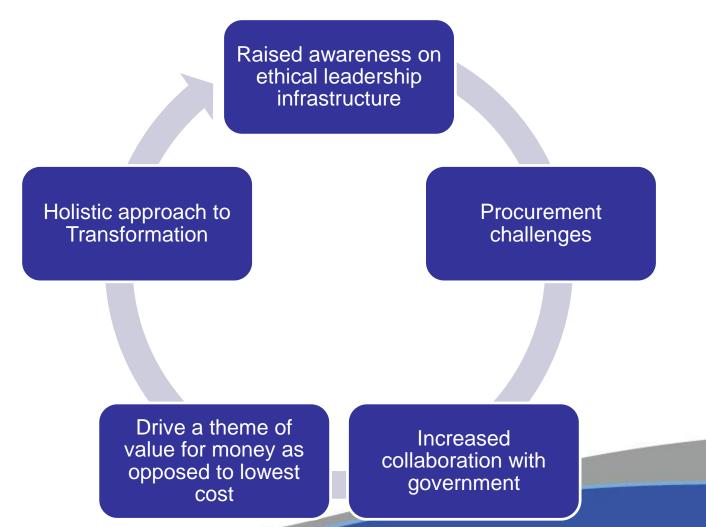
- Our Economy
- Our Country
- Our Projects
- Our Government
- Our Lives



#### Quick Recap: Presidential Theme for 2018



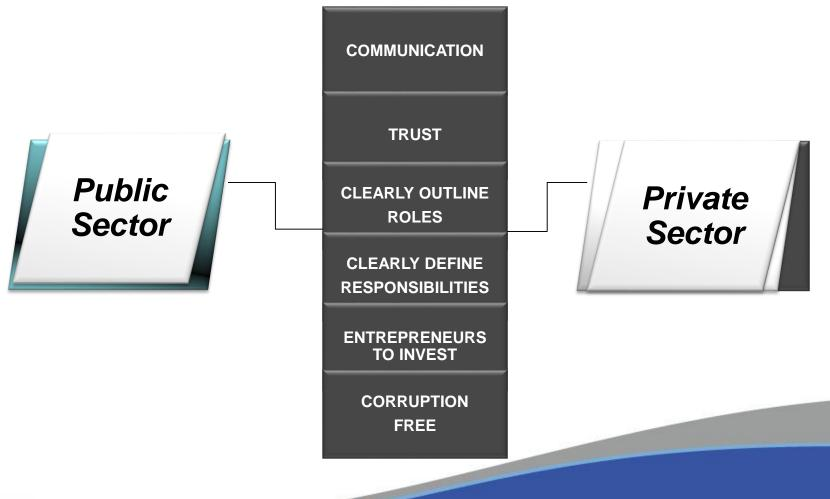
#### **2018 Key Actions:**



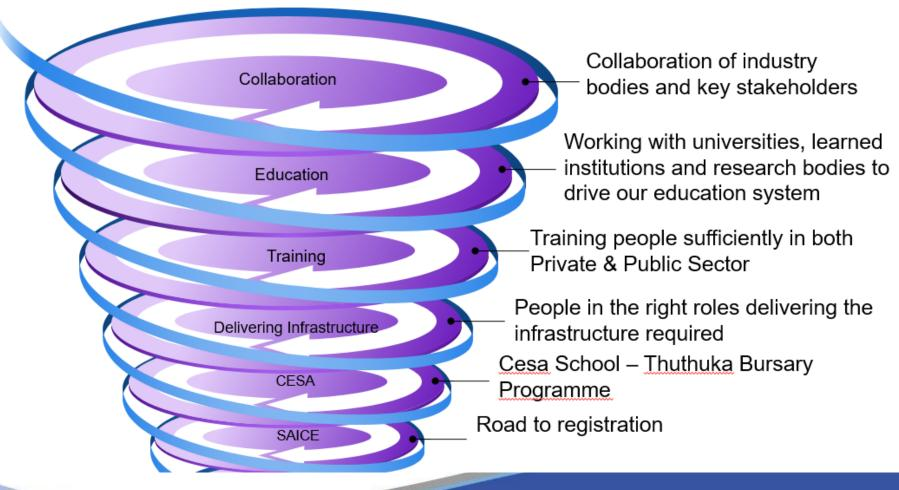
## **Key Objectives 2019**



## **Delivering Purpose and Engagement**

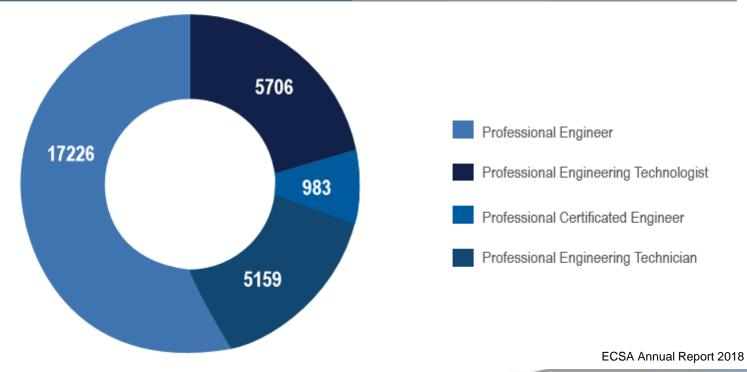


#### **Skills, Capacity and Competence**

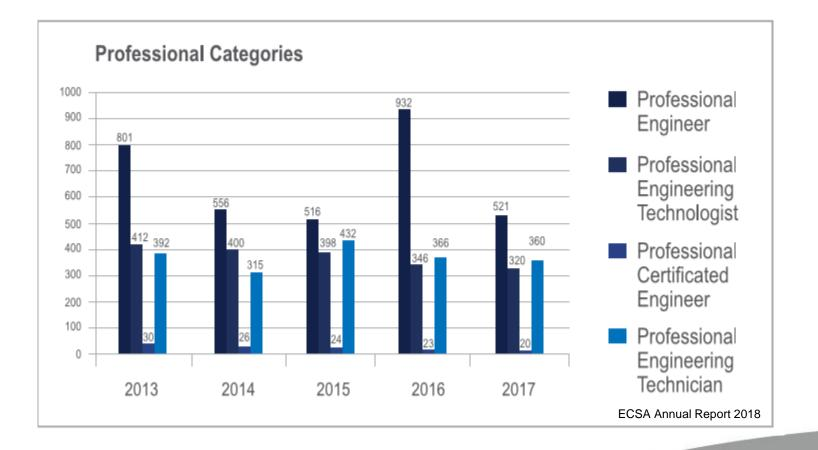


## **Statistics in Engineering**

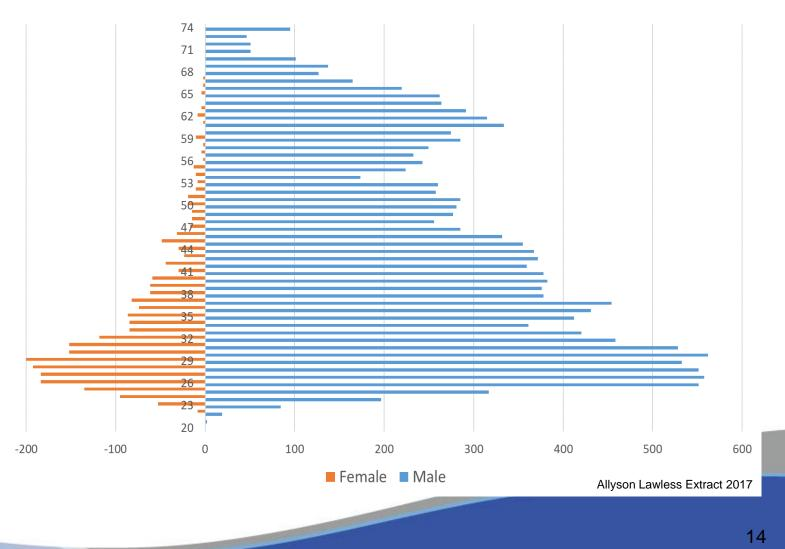
Category	Black	White	Asian	Coloured
Professional Engineer	1985	13903	1144	194
Professional Engineering Technologist	1729	3219	544	214
Professional Certificated Engineer	71	857	42	13
Professional Engineering Technician	2646	2017	293	203




# **Statistics in Engineering**



## Age profile in Engineering



#### **Ownership and Accountability**



#### Value & Fairness

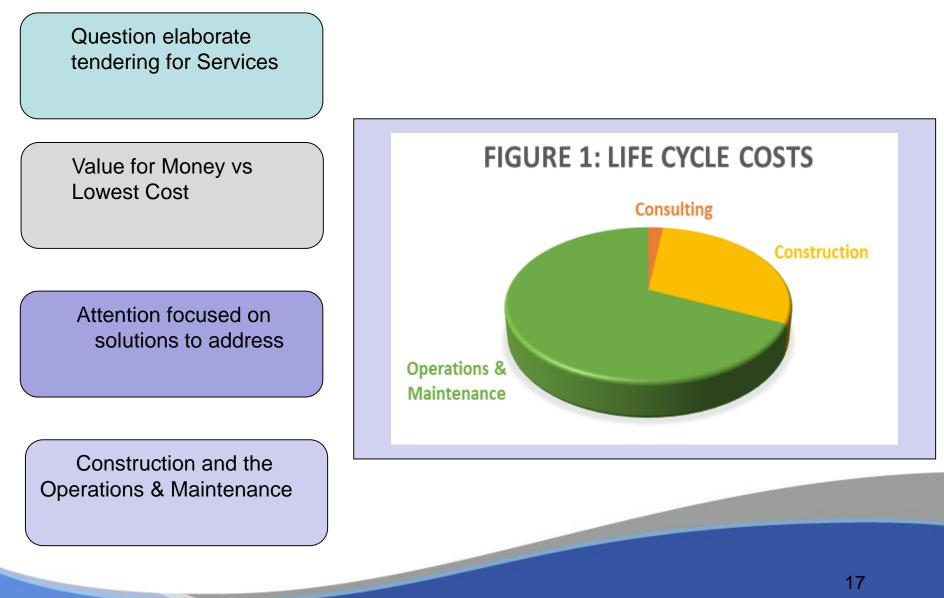
COST EFFECTIVE SOLUTIONS

Practical Operations

OPTIMUM LONG TERM SOLUTIONS FOR INFRASTRUCTURE

Sustainable maintenance programs BEST POSSIBLE SOLUTIONS

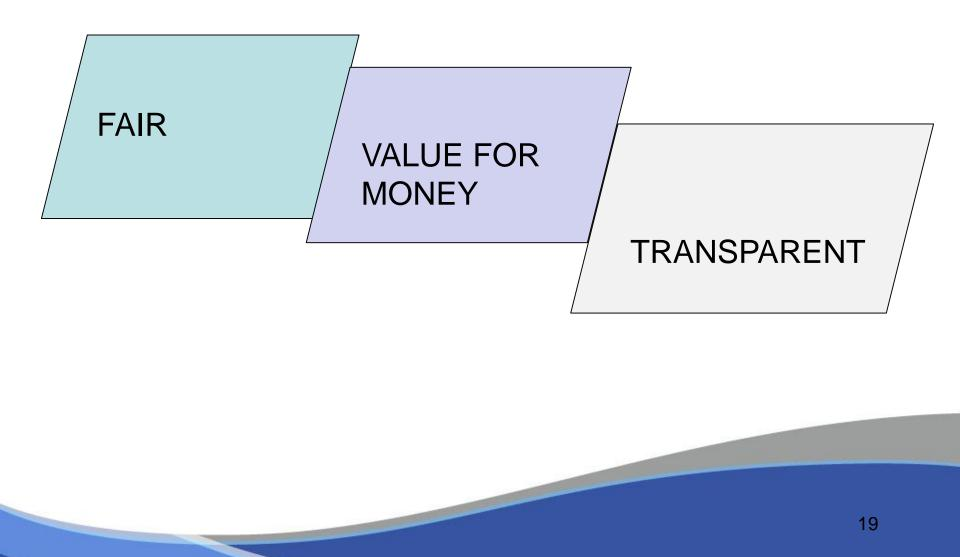
#### **Infrastructure Assets**



# Doing what is right!

- Appeal to everyone's conscience
- Address our value system and the morality in society that has been eroded
- Politicians and leaders are benchmarked on material wealth as opposed to contribution in society
- Pride of South Africans need to be restored
- Fairness deliver value and be remunerated appropriately

#### Procurement



# **Our World is Changing**

WORLD POPULATION

7,572,737,939 Current World Population

108,237,382 Births this year

200,748 Births today

44,831,090 Deaths this year

83,148 Deaths today

63,406,291 Net population growth this year

117,600 Net population growth today

# THE CONSTRUCTION INDUSTRY IS RIPE FOR DISRUPTION

#### Large capital projects typically take




20% longer to finish...

...and are up to

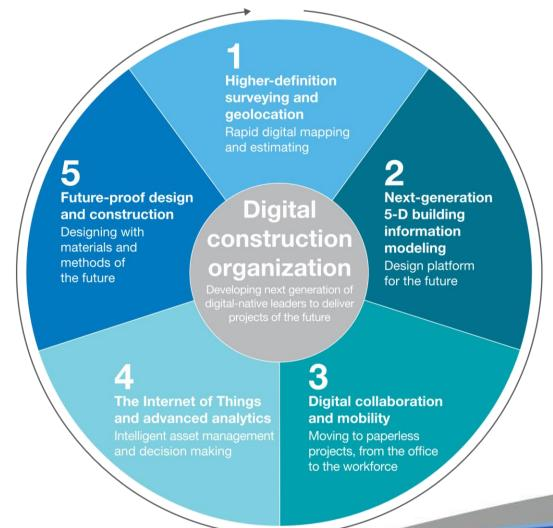


and R&D spending in construction runs well behind other industries.



Note: Figure represents average percent of revenues

#### What can we expect?

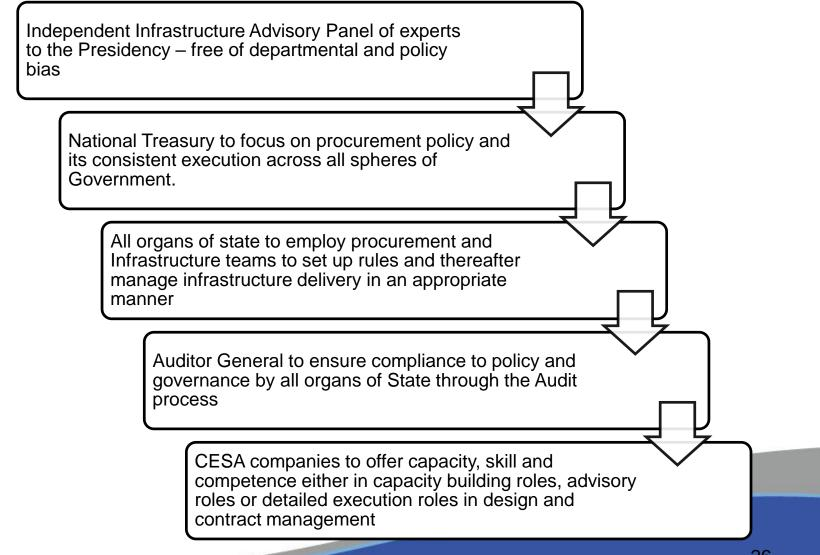


McKinsey&Company

#### **Immediate Actions**



## **Infrastructure Roadmap**



### **CESA Manifesto**

Collaborate with voluntary organisations and regulatory bodies like SAICE, SAFCEC, SABTACO, BBCBE, IMIESA and ECSA to ensure that Quality standards at universities other professional bodies are driven Collaborate with industry bodies for delivering increased programmes for skills development and training. Develop pilot teams for capacity building – MOU with COGTA and other ministeries Working with CSIR and Universities to promote research and innovation in this sector Through advocacy, support and publicity hold members, partners, stakeholders and clients accountable to the roles and responsibilities they have assumed in Infrastructure delivery.

#### Let's Help Each Other In:



# Reshaping our Future Together